

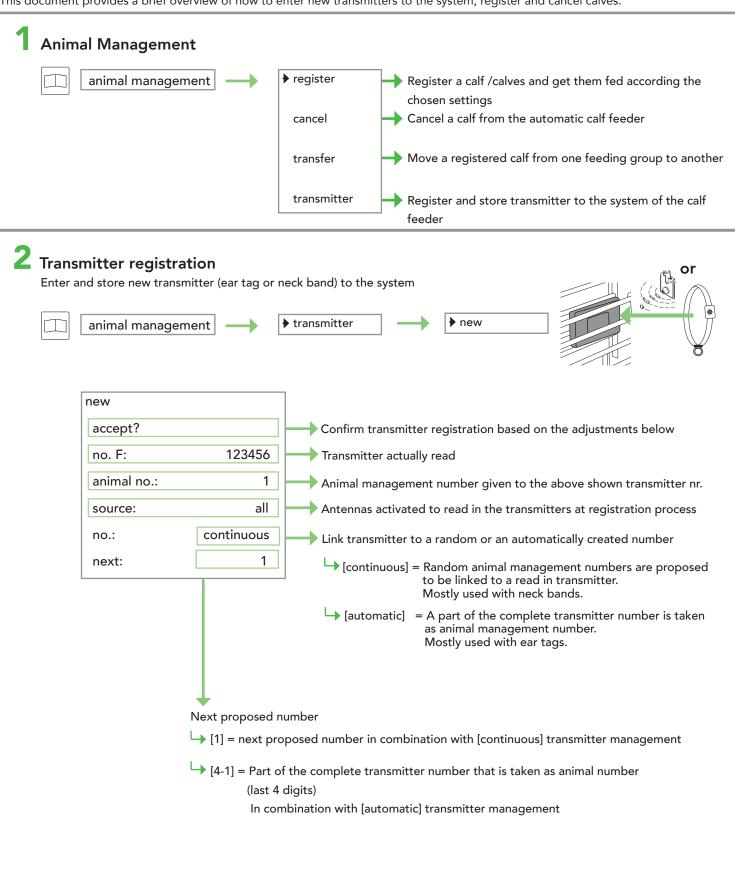
QUICK START GUIDE



Automatic calf feeder

1.8 Animal management

This document provides a brief overview of how to enter new transmitters to the system, register and cancel calves.



QUICK START GUIDE



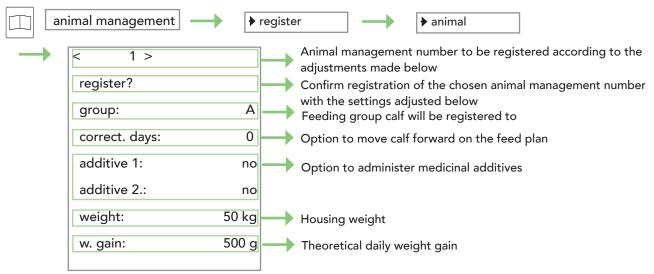
Automatic calf feeder - 1.8. animal management

Animal registration



3.1 manual registration

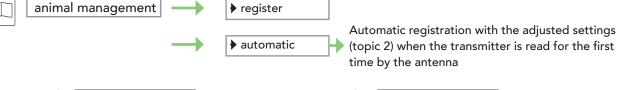
Chose if single or only few animals have to be registered



3.2 automatic registration



Chose if a bigger group of calves has to be registered at the same time with identical settings.





▶ mode

Use with neck bands after they have been registered to the feeder! Only known (registered) transmitter

[available]

▶ mode

[all]

Use for life ear tags in combination with setting explained in no. 2!

All transmitters (known or unknown to the feeder)

4 Cancel animals

Cancel animals from the feeding group and from the automatic feeder

