

QUICK START GUIDE



Automatic calf feeder

1.2 Feeding plan - combi feeder

This document provides a quick overview of how to set up feeding schedules on a feeder and what is meant by the individual categories.



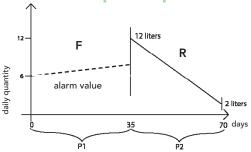
2 Quantity liters per day

Standard feeding plan A and B is according to 40FIT-feeding concept C and D is according to restricted feeding plan

40FIT feeding plan

Combine 40FIT period (unrestricted daily quantity) and restricted feeding in one feeding plan

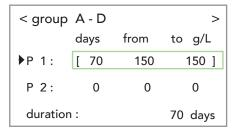
< group A - D 40 FIT / restricted] **|** from days P 1: 35 6.0 8.0 F 12.0 P 2: 35 2.0 R P 3: 0.0 0.0 R duration: 70 days



- - Set value is the actual daily amount available

R = restricted daily quantity

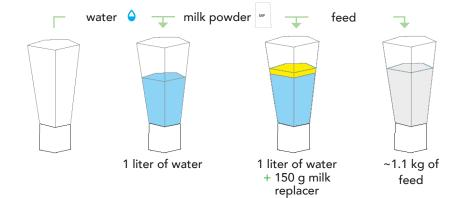
3 Concentration milk replacer per liter of water



F = unrestricted daily quantity (40FIT)

Alarm value takes effect as soon as the

daily intake is below the set values.



Feed a limited daily amount

QUICK START GUIDE



Automatic calf feeder combi - 1.2 feeding plan

